

Czech Republic

Participation in COST activities

Overview 2012-2016

February 2017

COST Association AISBL | Avenue Louise 149 | 1050 Brussels, Belgium T +32 (0)2 533 3800 | F +32 (0)2 533 3890 | office@cost.eu | www.cost.eu



Funded by the Horizon 2020 Framework Programme of the European Union



TABLE OF CONTENT

1. Participation in COST Actions from Czech Republic	3
2. Participations from Czech Republic in COST Action networking activities	4
3. Participations in networking activities by Early Career Investigators from Czech Republic	. 4
4. COST Actions' budget transferred to Czech Republic	5
5. STSM and Training School involvement from Czech Republic	6
6. Networking activities held in Czech Republic	6



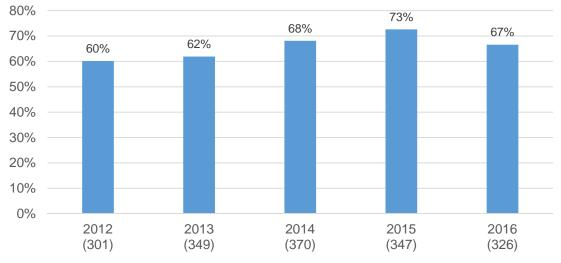
The purpose of this note is to present evidence based information on benefits that COST can offer to the research community in Czech Republic, and through them to the national research and innovation system.

COST Actions are flexible, effective and efficient pan-European networks for researchers, engineers and scholars to cooperate and coordinate nationally funded research activities allowing to jointly develop their own ideas and new initiatives in any science and technology field. Actions are open and inclusive to all researchers, irrespective of country, career stage or gender. In each Action, a Management Committee, composed of members nominated by the COST National Coordinator, is in charge of the Action coordination, implementation and management. Within the Action, a wide range of networking activities are supported by COST, such as meetings, Short Term Scientific Missions (STSM), and Training Schools (TS). 326 COST Actions were running in 2016.

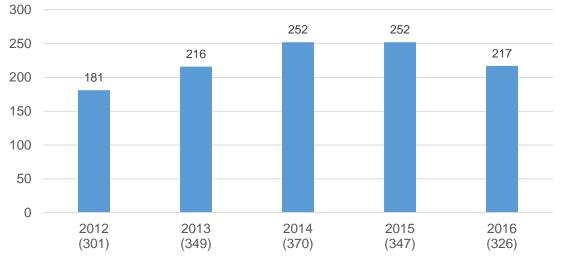
1. PARTICIPATION IN COST ACTIONS FROM CZECH REPUBLIC

National participation in COST Actions refers here to the participation in the Management Committee of an Action.

The first graph below shows the percentage of national Action participations with respect to the total number of Actions running at any time of the year (shown in brackets). The second graph shows the number of national participations per year.



Graph 1a. National participation in running Actions % (total number of running Actions in bracket)

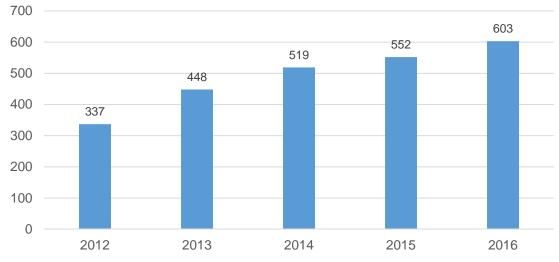


Graph 1b. National participation in running Actions (total number of running Actions in bracket)



2. PARTICIPATIONS FROM CZECH REPUBLIC IN COST ACTION NETWORKING ACTIVITIES

The graph below shows the total number of reimbursed participants from national institutions in COST Action networking activities (meetings, Short Term Scientific Missions, Training Schools).

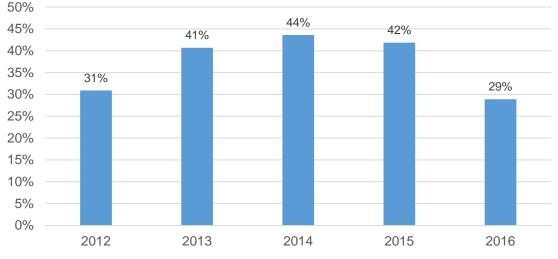


Graph 2. Total number of reimbursed participants in Actions' networking activities

3. PARTICIPATIONS IN NETWORKING ACTIVITIES BY EARLY CAREER INVESTIGATORS FROM CZECH REPUBLIC

COST stimulates the participation of Early Career Investigators - ECI (between PhD and PhD + 8 years)

The graph below shows the share of ECI among participants from national institutions in COST Action networking activities (meetings, Short Term Scientific Missions, Training Schools).



Graph 3. ECI share among participants in Actions' networking activities



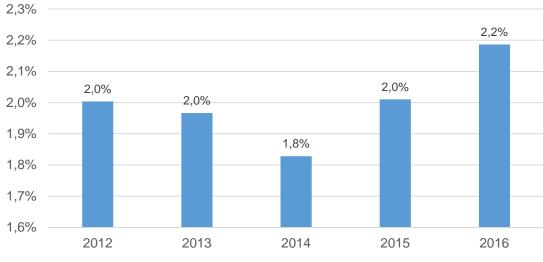
4. COST ACTIONS' BUDGET TRANSFERRED TO CZECH REPUBLIC

The first graph below shows the total amount that benefited participants from Czech Republic. This includes the financial support to meetings (travel reimbursement, organisation), Short Term Scientific Missions, Training Schools, administrative support to the Grant Holder institution (FSAC) but not dissemination expenses.

The second graph shows the country's share in relation to the total budget of the Actions



Graph 4a. COST Actions' budget transferred to the country

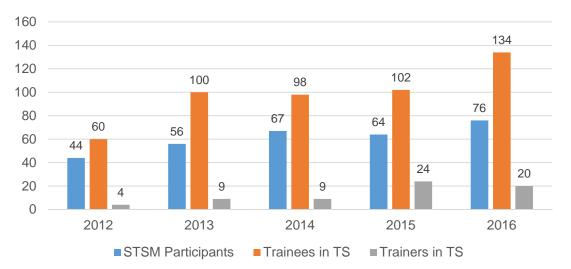


Graph 4b. Country share of the total Action budget



5. STSM AND TRAINING SCHOOL INVOLVEMENT FROM CZECH REPUBLIC

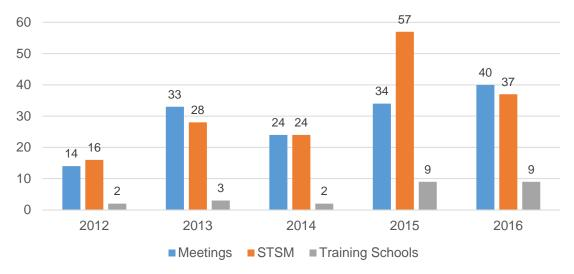
The graph below shows the number of participations from Czech Republic in the following networking activities: Short Term Scientific Missions – STSM (up to 6 months) and Training Schools – TS (up to 2 weeks) as trainee or trainer.



Graph 5. Number of participations in STSM and Training Schools (trainee or trainer)

6. NETWORKING ACTIVITIES HELD IN CZECH REPUBLIC

The graph below shows the number of COST Action activities held in Czech Republic and open to participants from abroad: meetings (conferences, workshops, etc.), Short Term Scientific Missions (STSM) and Training Schools.



Graph 6. Number of networking activities held in the country (meetings, STSM, TS)